THREE STEPS TO A COST-EFFECTIVE FIRESMART HOME

Step 1: Maintain what you've got at least twice per year



Do-it-yourself, \$0 - \$300



Remove needles, leaves and other debris from gutters, roof surfaces, decks and balconies. Regularly clean vents.



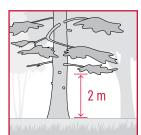
Remove all combustible ground cover (mulch and plants) within 1.5 m of the house perimeter.



Remove combustible materials (firewood and lumber) stored within 10 m of house perimeter and under decks.



Mow the lawn to <10 cm and plant low-growing, well-spaced shrubs and other fire-resistant plants.



Prune trees to create a 2 m clearance from the ground to the lowest tree branches.

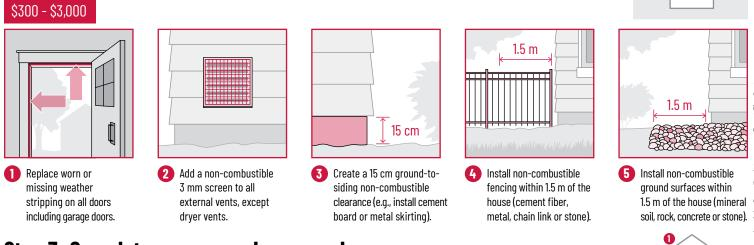
00

6

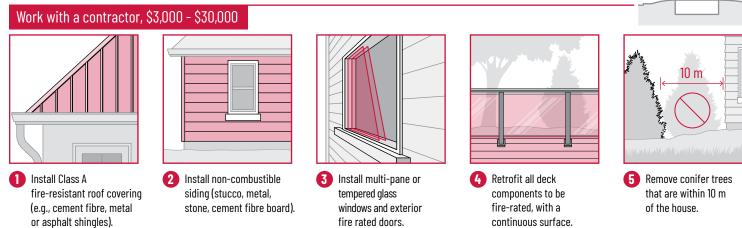
66

6

Step 2: Complete simple upgrades



Step 3: Complete more complex upgrades



Note: not all actions will be applicable to each home. Completing these steps does not eliminate the risk of home or structure ignition.







Scan the code or click the link for additional resources at www.intactcentre.ca



66