

THREE STEPS TO COST-EFFECTIVE

BASEMENT FLOOD PROTECTION

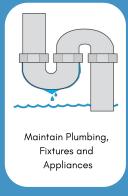
Complete these 3 steps to reduce your risk of basement flooding and lower the cost of cleanup if flooding occurs. For items listed under step 3 check with your municipality about any permit requirements and the availability of flood protection subsidies.

Step 1: Maintain What You've Got at Least Twice per Year

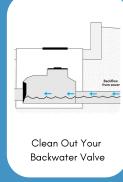














Step 2: Complete Simple Upgrades














Step 3: Complete More Complex Upgrades









Disconnect Downspouts, Cap Foundation Drains and Extend Downspouts to Direct Water at Least 2m from Foundation



Direct Water at Least 2m Away from Foundation



Valve



Note: Not all actions will be applicable to each home. Completing these steps does not guarantee the prevention of basement flooding.



For Additional Resources Visit: www.HomeFloodProtect.ca

